



PE15A5104

Temperature Compensated Low Noise Amplifier, 2 GHz to 8 GHz, 35 dB min Gain, P1dB 20 dBm, SMA

## **TECHNICAL DATA SHEET**

The PE15A5104 is a temperature compensated RF amplifier that covers a broadband frequency from 2 GHz to 8 GHz. The GaAs FET design utilizes PIN diode compensation circuitry that adjusts gain levels as the device is exposed to temperature variations. At high temperatures, the gain level will be about 1 to 1.5 dB lower and at low temperatures the gain level will be about 1 to 1.5 dB higher. The gain level will always be higher than the minimum specified gain level of 35 dB over the full operational temperature range of -55°C to +85°C. Impressive typical performance for the 50 ohm design includes Noise Figure of 4.5 dB, P1dB of +22 dBm, and VSWR of 1.4:1 typ. DC Bias Voltage ranges from +12V to +15V with 350 mA DC current. The rugged and compact Mil Grade aluminum package supports SMA female spark plug connectors, and is designed to meet a series of Mil-STD-202 environmental test conditions including Altitude, Vibration, Humidity, and Shock.

#### Features

- Temperature Compensated GaAs FET Amplifier Design
- Frequency Range 2 GHz to 8 GHz
- PIN Diode Compensation Circuitry
- Small Signal Gain 40 dB typ
- Operational Temperature Range -55°C to +85°C
- Noise Figure 4.5 dB typ
- Output P1dB +22 dBm typ

#### Applications

- Aerospace & Defense
- Test & Measurement
- Microwave Radio Systems

- VSWR 1.4:1 typ
  DC Voltage +12 to +15 Vdc
- DC Current 350 mA typ
- SMA Female Connectors
- Rugged Mil Grade Aluminum Package Design
- Designed to meet MIL-STD-202 environmental test conditions
  - - SATCOM
      - Wireless Communications
      - · Unmanned Systems

#### Electrical Specifications (TA = +25°C)

Description	Minimum	Typical	Maximum	Units
Frequency Range	2		8	GHz
Small Signal Gain	35	40		dB
Gain Flatness			±1.5	dB
Output Power at 1 dB Compression Point	+20	+22		dBm
Noise Figure		4.5	5	dB
Impedance (Input)		50		Ohms
Impedance (Output)		50		Ohms
Input VSWR		1.4:1	2:1	
Output VSWR		1.4:1	2:1	
Operating DC Voltage	+12		+15	Volts
Operating DC Current		350		mA
Operating Temperature Range	-55		+85	°C

Military & Commercial

RF Front Ends

Communication Systems

Research & Development

Click the following link (or enter part number in "SEARCH" on website) to obtain additional part information including price, inventory and certifications: Temperature Compensated Low Noise Amplifier, 2 GHz to 8 GHz, 35 dB min Gain, P1dB 20 dBm, SMA PE15A5104

Pasternack Enterprises, Inc. • P.O. Box 16759, Irvine, CA 92623 **Phone:** (866) 727-8376 or (949) 261-1920 • **Fax:** (949) 261-7451 Sales@Pasternack.com • Techsupport@Pasternack.com

© 2020 Pasternack Enterprises All Rights Reserved



Temperature Compensated Low Noise Amplifier, 2 GHz to 8 GHz, 35 dB min Gain, P1dB 20 dBm, SMA

## **TECHNICAL DATA SHEET**

#### **Mechanical Specifications**

Size Length Width Height Weight Input Connector Output Connector

1.62 in [41.15 mm] 0.8 in [20.32 mm] 0.4 in [10.16 mm] 0.15 lbs [68.04 g] SMA Female SMA Female

#### **Environmental Specifications**

Temperature Operating Range Storage Range Humidity Shock Vibration Altitude

-55 to +85 deg C -40 to +100 deg C

MIL-STD-202F, Method 103B, Condition B MIL-STD-202F, Method 213B, Condition B MIL-STD-202F, Method 204D, Condition B MIL-STD-202F, Method 105C, Condition B

Compliance Certifications (see product page for current document)

#### **Plotted and Other Data**

Notes:

- Values at +25 °C, sea level
- ESD Sensitive Material, Transport material in Approved ESD bags. Handle only in approved ESD Workstation.//Heat Sink Required for Proper Operation, Unit is cooled by conduction to heat sink.

Click the following link (or enter part number in "SEARCH" on website) to obtain additional part information including price, inventory and certifications: Temperature Compensated Low Noise Amplifier, 2 GHz to 8 GHz, 35 dB min Gain, P1dB 20 dBm, SMA PE15A5104

Pasternack Enterprises, Inc. • P.O. Box 16759, Irvine, CA 92623 **Phone:** (866) 727-8376 or (949) 261-1920 • **Fax:** (949) 261-7451 Sales@Pasternack.com • Techsupport@Pasternack.com

## PE15A5104



**TECHNICAL DATA SHEET** 

A state of the sta

## Temperature Compensated Low Noise Amplifier, 2 GHz to 8 GHz, 35 dB min Gain, P1dB 20 dBm, SMA

# PE15A5104

- 1.) Confirm that proper ESD precautions and controls are always in place before handling any Amplifier module.
- 2.) Confirm adequate thermal management is in place to effectively dissipate heat away from the Amplifier package. The Amplifier operational baseplate temperature must be within the operational temperature range stated in the Amplifier datasheet. Depending on the design and thermal requirements, using a heatsink with cooling fan is always recommended for safe reliable operation. A heat sink without a cooling fan may also be used. Damage caused from overheating will void the warranty.

**Amplifier Power-up Precautions** 

- 3.) Confirm adequate system grounding is established. The DC power supply and Amplifier must have a common ground in order to operate properly.
- 4.) Power Amplifiers may require additional DC Current when initially powered-up. Depending on the design, the input current draw could range from an additional 10% to 100% above the maximum rated DC current of the Amplifier. This varies based on product part number.
- 5.) Confirm the DC power supply, if limited, is set to allow for additional start-up current that's rated for the Power Amplifier.
- 6.) Confirm the system is designed and calibrated for 50 ohms. Any impedance mismatch may cause performance issues.
- 7.) Perform a CALIBRATION (if required) with the loads before connecting the Amplifier to the Network Analyzer to ensure proper performance.
- 8.) Use a fixed attenuator between the signal source and input port of the Amplifier to optimize the input VSWR match.
- 9.) Confirm the input power level at the input port of the amplifier does not exceed the maximum rated limit for input power (as stated in the Amplifier datasheet). P<sub>in</sub> for Small Signal Gain = P1dB-SSG-10 dB P<sub>in</sub> for P1dB = P1dB-SSG+1 dB
- 10.) Confirm the Network Analyzer is always connected to the Amplifier first before DC power is applied to the Amplifier.
- 11.) As long as the input and output ports of the amplifier are connected to a 500hm load and RF signal power is applied, the Amplifier can be powered up with DC voltage.
- 12.) Confirm the Amplifier output load is matched for a 50 Ohm impedance and will not exceed the maximum rated VSWR or Return Loss limit for the Amplifier. Exceeding the maximum rated VSWR or Return Loss limit will result in reflected signal power that could damage the Amplifier and void the warranty.
- 13.) Power Amplifier connected to an Antenna for signal transmission It's strongly recommended to use a high power fixed attenuator pad or an Isolator between the output port of the Amplifier and input port to the antenna. Any reflected signal power due to impedance mismatch will likely damage the Amplifier and void the warranty.
- 14.) The attenuator or isolator used at the output port of the Amplifier must be rated to handle the output power level and operational frequency band of the amplifier.

Click the following link (or enter part number in "SEARCH" on website) to obtain additional part information including price, inventory and certifications: Temperature Compensated Low Noise Amplifier, 2 GHz to 8 GHz, 35 dB min Gain, P1dB 20 dBm, SMA PE15A5104

Pasternack Enterprises, Inc. • P.O. Box 16759, Irvine, CA 92623 **Phone:** (866) 727-8376 or (949) 261-1920 • **Fax:** (949) 261-7451 Sales@Pasternack.com • Techsupport@Pasternack.com

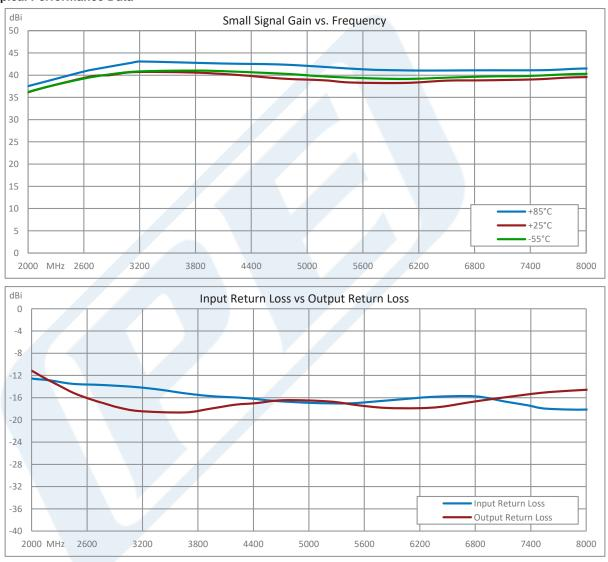




Temperature Compensated Low Noise Amplifier, 2 GHz to 8 GHz, 35 dB min Gain, P1dB 20 dBm, SMA

# **TECHNICAL DATA SHEET**

# PE15A5104



Typical Performance Data

Click the following link (or enter part number in "SEARCH" on website) to obtain additional part information including price, inventory and certifications: Temperature Compensated Low Noise Amplifier, 2 GHz to 8 GHz, 35 dB min Gain, P1dB 20 dBm, SMA PE15A5104

Pasternack Enterprises, Inc. • P.O. Box 16759, Irvine, CA 92623 **Phone:** (866) 727-8376 or (949) 261-1920 • **Fax:** (949) 261-7451 Sales@Pasternack.com • Techsupport@Pasternack.com

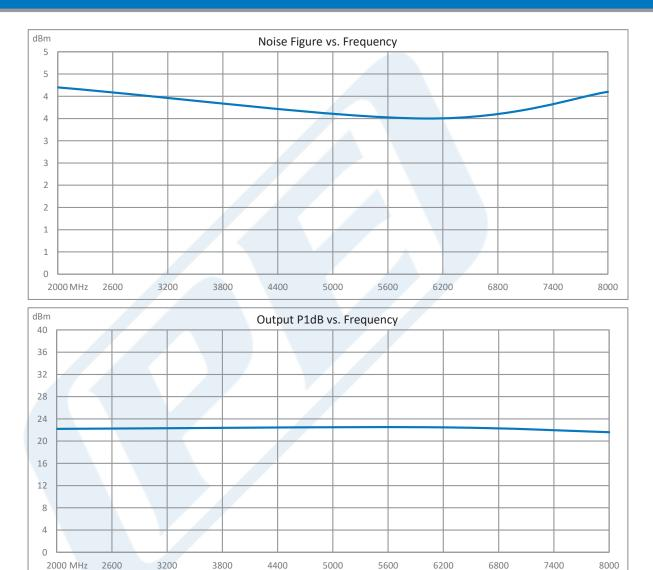




Temperature Compensated Low Noise Amplifier, 2 GHz to 8 GHz, 35 dB min Gain, P1dB 20 dBm, SMA

# **TECHNICAL DATA SHEET**

# PE15A5104



Click the following link (or enter part number in "SEARCH" on website) to obtain additional part information including price, inventory and certifications: Temperature Compensated Low Noise Amplifier, 2 GHz to 8 GHz, 35 dB min Gain, P1dB 20 dBm, SMA PE15A5104

Pasternack Enterprises, Inc. • P.O. Box 16759, Irvine, CA 92623 **Phone:** (866) 727-8376 or (949) 261-1920 • **Fax:** (949) 261-7451 Sales@Pasternack.com • Techsupport@Pasternack.com

© 2020 Pasternack Enterprises All Rights Reserved





## Temperature Compensated Low Noise Amplifier, 2 GHz to 8 GHz, 35 dB min Gain, P1dB 20 dBm, SMA

## **TECHNICAL DATA SHEET**

Temperature Compensated Low Noise Amplifier, 2 GHz to 8 GHz, 35 dB min Gain, P1dB 20 dBm, SMA from Pasternack Enterprises has same day shipment for domestic and International orders. Our RF, microwave and millimeter wave products maintain a 99.4% availability and are part of the broadest selection in the industry.

Click the following link (or enter part number in "SEARCH" on website) to obtain additional part information including price, inventory and certifications: Temperature Compensated Low Noise Amplifier, 2 GHz to 8 GHz, 35 dB min Gain, P1dB 20 dBm, SMA PE15A5104

URL: https://www.pasternack.com/40-db-gain-8-ghz-medium-power-high-gain-amplifier-sma-pe15a5104-p.aspx

The information contained in this document is accurate to the best of our knowledge and representative of the part described herein. It may be necessary to make modifications to the part and/or the documentation of the part, in order to implement improvements. Pasternack reserves the right to make such changes as required. Unless otherwise stated, all specifications are nominal. Pasternack does not make any representation or warranty regarding the suitability of the part described herein for any particular purpose, and Pasternack does not assume any liability arising out of the use of any part or documentation.

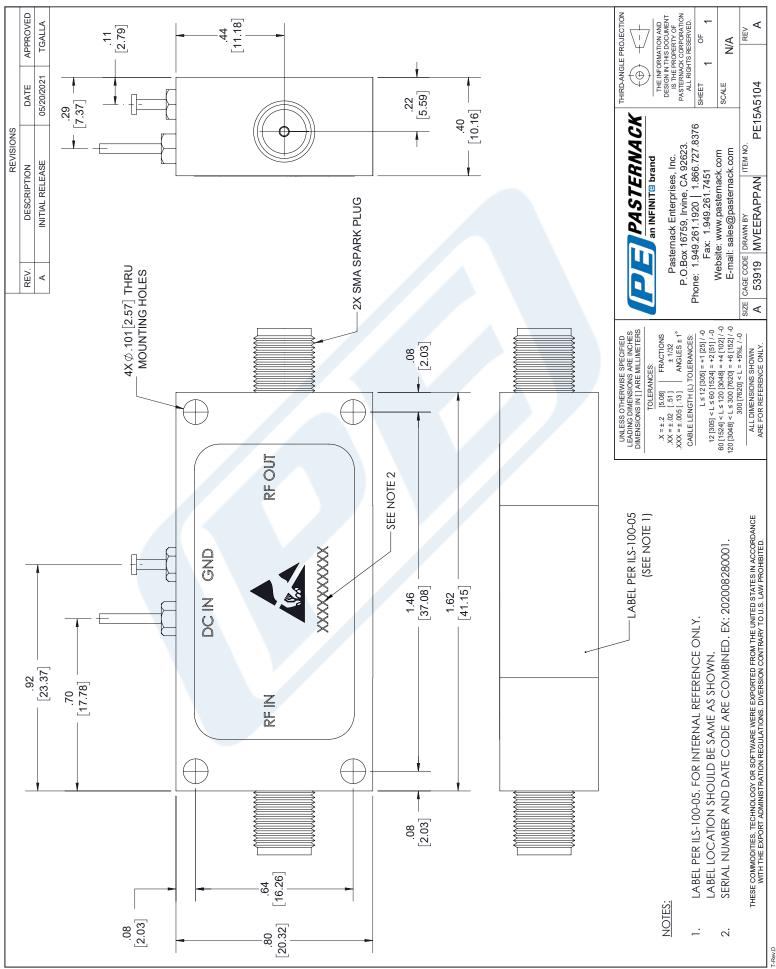
Pasternack Enterprises, Inc. • P.O. Box 16759, Irvine, CA 92623 **Phone:** (866) 727-8376 or (949) 261-1920 • **Fax:** (949) 261-7451 Sales@Pasternack.com • Techsupport@Pasternack.com

### PE15A5104

PE15A5104 CAD Drawing

Temperature Compensated Low Noise Amplifier, 2 GHz to

8 GHz, 35 dB min Gain, P1dB 20 dBm, SMA



7