



Hybrids Technical Data Sheet

PE2CP1035

Features

- High Power
- 20 dB isolation
- 225 MHz to 450 MHz Frequency Range

Applications

- Test and measurement
- Military Communications
- Commercial Communications

- Gold Plated Silver Leads
- 2.2 inch by 0.8 inch package
- Clear Chem Film Per MIL-DTL-5541
- Wireless CommunicationsSATCOM
- Military Electronic Systems

Description

The PE2CP1035 operates from 225 MHz to 450 MHz and can handle 400 watts of power with 20 dB isolation. The package is 2.2 inch by 0.8 inch with gold plated silver leads and can be attached to a heat sink and PCB by screws. Gold plated leads are resistant to oxidation for ease of soldering and ensuring superior electrical performance of 1.25:1 VSWR and an insertion loss of 0.25 dB.

The PE2CP1035 is part of Pasternack's family of 90 degree hybrid couplers in drop-in packages. These couplers feature small drop-in packages that can handle power up to 1,000 Watts. They are available in both narrow and broad bandwidths. These quadrature hybrids are excellent for any situation to either equally split an input signal into two paths with a 90 degree phase shift between them or to combine two signals while maintaining high isolation between them.

Electrical Specifications

Description	Minimum	Typical	Maximum	Units
Frequency Range	225		450	MHz
Impedance		50		Ohms
Phase Difference		90		Degrees
Insertion Loss			0.25	dB
Isolation	20			dB
VSWR			1.25:1	
Amplitude Balance		0.5		dB
Phase Balance		5		Degrees
Input Power (CW)			400	Watts

Click the following link (or enter part number in "SEARCH" on website) to obtain additional part information including price, inventory and certifications: 90 Degree Drop-In Hybrid Coupler From 225 MHz to 450 MHz Rated to 400 Watts PE2CP1035

Pasternack Enterprises, Inc. • P.O. Box 16759, Irvine, CA 92623 **Phone:** (866) 727-8376 or (949) 261-1920 • **Fax:** (949) 261-7451 Sales@Pasternack.com • Techsupport@Pasternack.com



Hybrids Technical Data Sheet

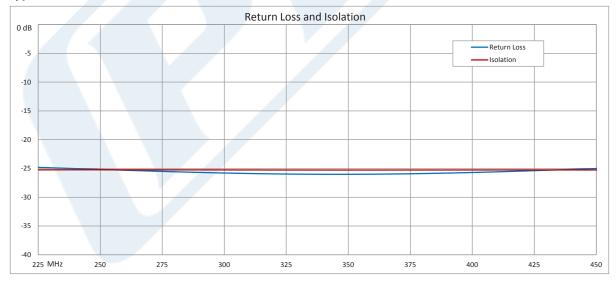


PE2CP1035

Mechanical Specifications	
Size Length Width Height Weight	2.2 in [55.88 mm] 0.8 in [20.32 mm] 0.22 in [5.59 mm] 0.0875 lbs [39.69 g]
Configuration RF Connector Type Contact Material and Plating	Pin Silver, Gold
Environmental Specifications Temperature Operating Range	-55 to +85 deg C
Compliance Certifications (see product page for current do	ocument)
Plotted and Other Data	

Notes:

Typical Performance Data



Click the following link (or enter part number in "SEARCH" on website) to obtain additional part information including price, inventory and certifications: 90 Degree Drop-In Hybrid Coupler From 225 MHz to 450 MHz Rated to 400 Watts PE2CP1035

Pasternack Enterprises, Inc. • P.O. Box 16759, Irvine, CA 92623 **Phone:** (866) 727-8376 or (949) 261-1920 • **Fax:** (949) 261-7451 Sales@Pasternack.com • Techsupport@Pasternack.com

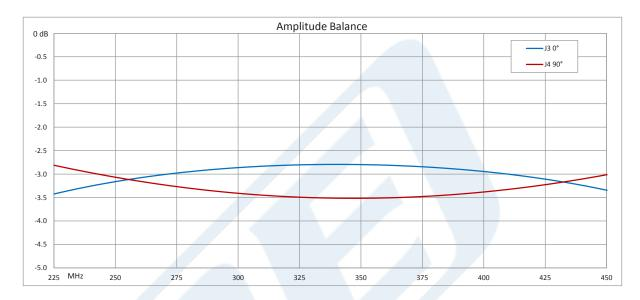
© 2020 Pasternack Enterprises All Rights Reserved





Hybrids Technical Data Sheet

PE2CP1035



Click the following link (or enter part number in "SEARCH" on website) to obtain additional part information including price, inventory and certifications: 90 Degree Drop-In Hybrid Coupler From 225 MHz to 450 MHz Rated to 400 Watts PE2CP1035

Pasternack Enterprises, Inc. • P.O. Box 16759, Irvine, CA 92623 **Phone:** (866) 727-8376 or (949) 261-1920 • **Fax:** (949) 261-7451 Sales@Pasternack.com • Techsupport@Pasternack.com

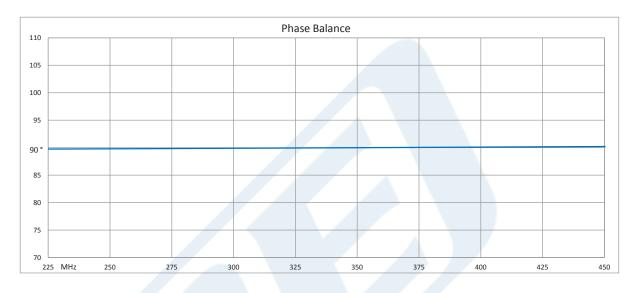
© 2020 Pasternack Enterprises All Rights Reserved





Hybrids Technical Data Sheet

PE2CP1035



90 Degree Drop-In Hybrid Coupler From 225 MHz to 450 MHz Rated to 400 Watts from Pasternack Enterprises has same day shipment for domestic and International orders. Our RF, microwave and millimeter wave products maintain a 99.4% availability and are part of the broadest selection in the industry.

Click the following link (or enter part number in "SEARCH" on website) to obtain additional part information including price, inventory and certifications: 90 Degree Drop-In Hybrid Coupler From 225 MHz to 450 MHz Rated to 400 Watts PE2CP1035

URL: https://www.pasternack.com/drop-in-coupler-225-450-mhz-400-watts-pe2cp1035-p.aspx

The information contained in this document is accurate to the best of our knowledge and representative of the part described herein. It may be necessary to make modifications to the part and/or the documentation of the part, in order to implement improvements. Pasternack reserves the right to make such changes as required. Unless otherwise stated, all specifications are nominal. Pasternack does not make any representation or warranty regarding the suitability of the part described herein for any particular purpose, and Pasternack does not assume any liability arising out of the use of any part or documentation.

Pasternack Enterprises, Inc. • P.O. Box 16759, Irvine, CA 92623 **Phone:** (866) 727-8376 or (949) 261-1920 • **Fax:** (949) 261-7451 Sales@Pasternack.com • Techsupport@Pasternack.com

© 2020 Pasternack Enterprises All Rights Reserved

PE2CP1035 CAD Drawing

90 Degree Drop-In Hybrid Coupler From 225 MHz to 450 MHz Rated to 400 Watts

