



RF Cable Assemblies Technical Data Sheet

PE3C5278

Configuration

- Connector 1: N Female BulkheadConnector 2: SMA Female Bulkhead
- Cable Type: PE-P160LL

Features

- Max Frequency 18 GHz
- Shielding Effectivity > 90 dB
- 82.5% Phase Velocity
- Triple Shielded
- FEP Jacket
- 0.8 inch Minimum Bend Radius
- Max VSWR of 1.33:1 to 18 GHz
- · Same Day Shipment of Custom Lengths
- · RoHS and REACH Compliant

JACKET Ø.160 [4.06] DIELECTRIC INNER SHIELD SOLID CENTER CONDUCTOR SECTION VIEW

Applications

- General Purpose
- · Laboratory Use

- · Automated Test Systems
- Airborne Systems

- Phased Arrays
- EW and Countermeasures

Description

The PE3C5278 N Female Bulkhead to SMA Female Bulkhead Low Loss cable assembly is part of a series of cable assemblies that use our PE-P160LL double shielded coax. The PE-P160LL based cable assemblies are available in a variety of connector configurations operating to a maximum frequency for this cable series of 18 GHz. The PE3C5278 high performance cable assembly with a 82.5% phase velocity offers very low loss performance in a 0.16 inch coax up to 18 GHz. The shielding effectiveness of the PE-P160LL double shielded coax is greater than 95 dB. The durable stainless steel connectors and FEP cable jacket provide a cost effective design ideal for test environments where a rugged cable assembly is required. A heavy duty heat shrink booting provides improved strain relief and adds to the durability of the cable assembly.

Custom versions of most RF cable assemblies can be built and shipped same day. Custom cable assembly lengths can be obtained by specifying the desired length on the web site at time of order or by contacting a sales representative. Other available RF cable assembly value added services include connector orientation or clocking, heat shrink booting and custom labeling. RF testing can also be performed to document the electrical performance of your cable assembly.

Click the following link (or enter part number in "SEARCH" on website) to obtain additional part information including price, inventory and certifications: N Female Bulkhead to SMA Female Bulkhead Cable Using PE-P160LL Coax PE3C5278





RF Cable Assemblies Technical Data Sheet

PE3C5278

Electrical Specifications

Description	Minimum	Typical	Maximum	Units
Frequency Range	DC		18	GHz
VSWR			1.33:1	
Velocity of Propagation		82.5		%
RF Shielding	90			dB
Capacitance		25 [82.02]		pF/ft [pF/m]

Specifications by Frequency

Description	F1	F2	F3	F4	F5	Units
Frequency	1	2	4.5	9	18	GHz
Insertion Loss (Typ.)	0.1	0.14	0.22	0.32	0.46	dB/ft
	0.33	0.46	0.72	1.05	1.51	dB/m

Electrical Specification Notes:

Insertion Loss does not include the loss of the connectors. Insertion Loss is estimated as 0.04*SQRT(F(GHz))dB maximum per connector.

Mechanical Specifications

Cable Assembly

Cable

PE-P160LL Cable Type Impedance 50 Ohms Inner Conductor Type Solid Inner Conductor Material and Plating Copper, Silver Dielectric Type **Expanded PTFE Tape** Number of Shields Shield Layer 1 Silver Plated Copper Shield Layer 2 Aluminum Polyester Shield Layer 3 Silver Plated Copper **Jacket Material FEP** Jacket Diameter 0.16 in [4.06 mm] Repeated Minimum Bend Radius 0.8 in [20.32 mm]

Click the following link (or enter part number in "SEARCH" on website) to obtain additional part information including price, inventory and certifications: N Female Bulkhead to SMA Female Bulkhead Cable Using PE-P160LL Coax PE3C5278





RF Cable Assemblies Technical Data Sheet

PE3C5278

Connectors

Connector 1	Connector 2 SMA Female Bulkhead	
N Female Bulkhead		
50 Ohms	50 Ohms	
Beryllium Copper, Gold	Beryllium Copper, Gold	
ASTM-B488	ASTM-B488	
PTFE	PTFE	
Passivated Stainless Steel	Passivated Stainless Steel	
Passivated Stainless Steel	Passivated Stainless Steel	
	N Female Bulkhead 50 Ohms Beryllium Copper, Gold ASTM-B488 PTFE Passivated Stainless Steel	

Environmental Specifications

Temperature

Operating Range

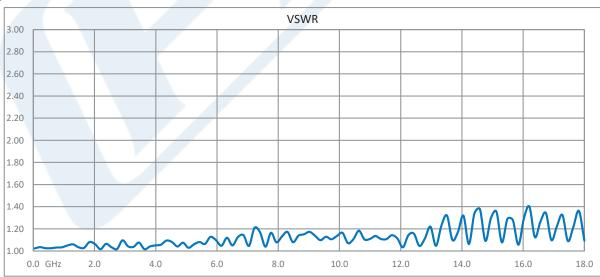
-55 to +150 deg C

Compliance Certifications (see product page for current document)

Plotted and Other Data

Notes:

Typical Performance Data



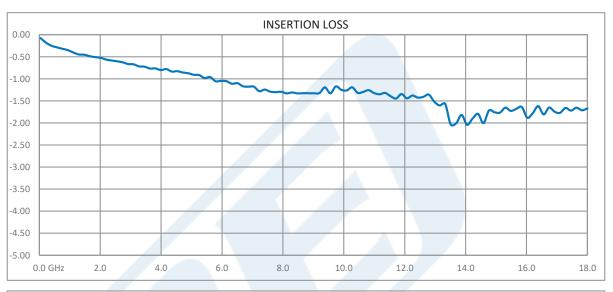
Click the following link (or enter part number in "SEARCH" on website) to obtain additional part information including price, inventory and certifications: N Female Bulkhead to SMA Female Bulkhead Cable Using PE-P160LL Coax PE3C5278

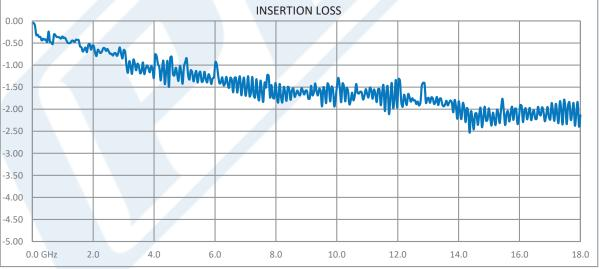




RF Cable Assemblies Technical Data Sheet

PE3C5278





Click the following link (or enter part number in "SEARCH" on website) to obtain additional part information including price, inventory and certifications: N Female Bulkhead to SMA Female Bulkhead Cable Using PE-P160LL Coax PE3C5278





RF Cable Assemblies Technical Data Sheet

PE3C5278

How to Order



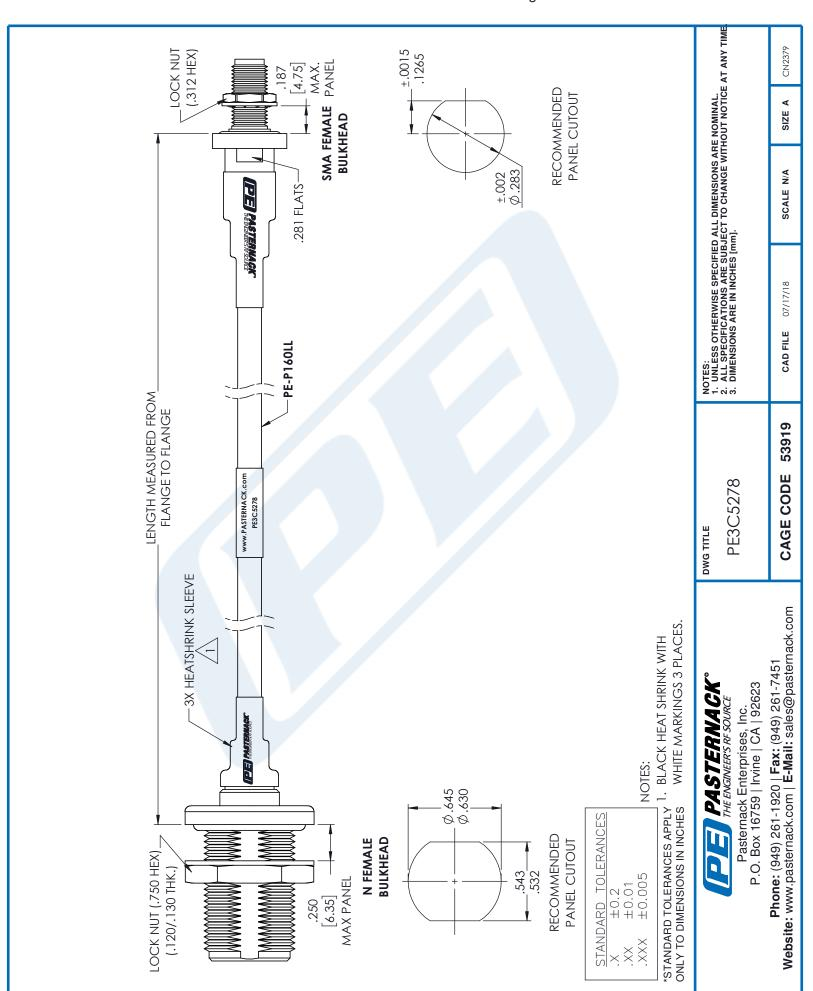
Example: PE3C5278-12 = 12 inches long cable PE3C5278-100cm = 100 cm long cable

N Female Bulkhead to SMA Female Bulkhead Cable Using PE-P160LL Coax from Pasternack Enterprises has same day shipment for domestic and International orders. Our RF, microwave and millimeter wave products maintain a 99.4% availability and are part of the broadest selection in the industry.

Click the following link (or enter part number in "SEARCH" on website) to obtain additional part information including price, inventory and certifications: N Female Bulkhead to SMA Female Bulkhead Cable Using PE-P160LL Coax PE3C5278

URL: https://www.pasternack.com/n-female-sma-female-pe-p160II-cable-assembly-pe3c5278-p.aspx

The information contained in this document is accurate to the best of our knowledge and representative of the part described herein. It may be necessary to make modifications to the part and/or the documentation of the part, in order to implement improvements. Pasternack reserves the right to make such changes as required. Unless otherwise stated, all specifications are nominal. Pasternack does not make any representation or warranty regarding the suitability of the part described herein for any particular purpose, and Pasternack does not assume any liability arising out of the use of any part or documentation.



PE3C5278 REV 1.2

© 2020 Pasternack Enterprises All Rights Reserved