



### **RF Cable Assemblies Technical Data Sheet**

### PE3CA1048-24

## Configuration

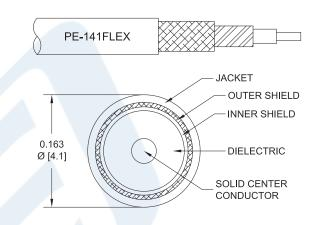
· Connector 1: N Male

• Connector 2: N Male Right Angle

Cable Type: PE-141FLEX

### **Features**

- · Design operates to 18 GHz
- Shielding effectivity > 90dB
- One time minimum bend radius: 0.4 inch
- Typical N Type VSWR 1.28:1 to 18 GHz



## **Applications**

 High Performance RF equipment interconnect

- Flexible in cabinet or in the rack requirements
- Inside the box RF routing

 General purpose lighter duty lab use

### **Description**

These new high performance flexible cables are made using our PE-141FLEX coax and our new low profile connectors. The high performance flexible design is well suited for connecting RF devices in rack-mount systems, inside RF equipment and for general lab hookup where a more expensive test cable is not required. These cables are similar to the PE30X series which have retractable coupling nuts and thick wall SMA connectors. The heavier duty PE35X test series cables have similar performance, but include a heavy duty strain relief mechanism and extra booting material as well as a thick wall SMA connector to increase the ruggedness of the PE35X cables for use in more demanding test environments.

PE-141FLEX is a flexible cable alternate to Semi Rigid coax and has a solid PTFE resulting in a 69.5% phase velocity. The smooth wall formed by the Braid over Spiral Ribbon design allows for a flexible cable that has similar performance to a solid wall 141 Semi Rigid (RG402) cable.

#### **Electrical Specifications**

Description	Minimum	Typical	Maximum	Units
Frequency Range	DC		18	GHz
VSWR			1.35:1	
Return Loss	16.54			dB
Velocity of Propagation		69.5		%
RF Shielding	90			dB
Group Delay		1.47 [4.82]		ns/ft [ns/m]
Capacitance		29.4 [96.46]		pF/ft [pF/m]

Click the following link (or enter part number in "SEARCH" on website) to obtain additional part information including price, inventory and certifications: N Male to N Male Right Angle Cable 24 Inch Length Using PE-141FLEX Coax, RoHS PE3CA1048-24

Pasternack Enterprises, Inc. • P.O. Box 16759, Irvine, CA 92623 **Phone:** (866) 727-8376 or (949) 261-1920 • **Fax:** (949) 261-7451





### RF Cable Assemblies Technical Data Sheet

### PE3CA1048-24

Operating Voltage (AC)	1,000	Vrms

### **Specifications by Frequency**

Description	F1	F2	F3	F4	F5	Units
Frequency	3	6	12	18		GHz
Insertion Loss (Max.)	0.66	0.96	1.43	1.82		dB
VSWR (Max.)	1.12:1	1.2:1	1.25:1	1.35:1		
Power Handling (Max.)	215	150	105	88		Watts

### **Mechanical Specifications**

**Cable Assembly** 

Length 24 in [609.6 mm] Weight

Cable

Cable Type Impedance

Inner Conductor Type

Inner Conductor Material and Plating

Dielectric Type Number of Shields Shield Layer 1 Shield Layer 2

Outer Conductor Material and Plating

Jacket Material Jacket Diameter

One Time Minimum Bend Radius Repeated Minimum Bend Radius

0.22 lbs [99.79 g]

PE-141FLEX 50 Ohms Solid

Copper Clad Steel, Silver

PTFE

Silver Plated Copper Tape Silver Plated Copper Braid Silver Plated Copper Tape

0.163 in [4.14 mm]

0.39 in [9.91 mm] 1.57 in [39.88 mm]

Click the following link (or enter part number in "SEARCH" on website) to obtain additional part information including price, inventory and certifications: N Male to N Male Right Angle Cable 24 Inch Length Using PE-141FLEX Coax, RoHS PE3CA1048-24

Pasternack Enterprises, Inc. • P.O. Box 16759, Irvine, CA 92623 Phone: (866) 727-8376 or (949) 261-1920 • Fax: (949) 261-7451





## **RF Cable Assemblies Technical Data Sheet**

### PE3CA1048-24

### Connectors

Description	Connector 1	Connector 2	
Туре	N Male	N Male Right Angle	
Impedance	50 Ohms	50 Ohms	
Mating Cycles	500	500	
Contact Material and Plating	Brass, Gold	Brass, Gold	
Dielectric Type	PTFE	PTFE	
Coupling Nut Material and Plating	Brass, Nickel	Brass, Nickel	
Hex Size	3/4 Inch	3/4 Inch	
Body Material and Plating	Brass, Nickel	Brass, Nickel	

### **Environmental Specifications**

Temperature

Operating Range -40 to +150 deg C

Compliance Certifications (visit www.Pasternack.com for current document)

RoHS Compliant Yes

REACH Compliant 12/17/2015

#### **Plotted and Other Data**

Notes:

· Values at 25°C, sea level.

Click the following link (or enter part number in "SEARCH" on website) to obtain additional part information including price, inventory and certifications: N Male to N Male Right Angle Cable 24 Inch Length Using PE-141FLEX Coax, RoHS PE3CA1048-24

Pasternack Enterprises, Inc. • P.O. Box 16759, Irvine, CA 92623 **Phone:** (866) 727-8376 or (949) 261-1920 • **Fax:** (949) 261-7451

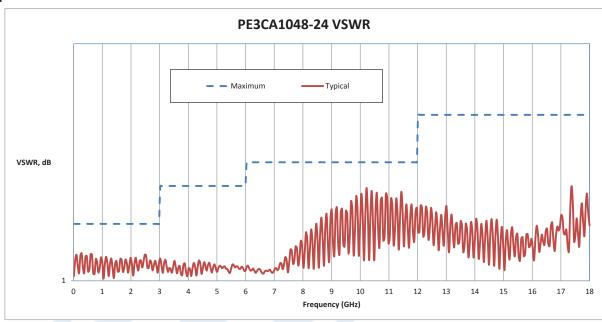


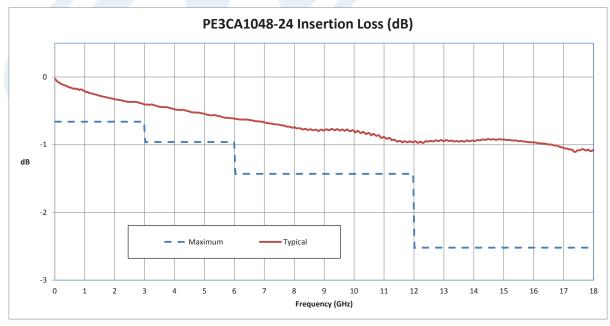


## **RF Cable Assemblies Technical Data Sheet**

## PE3CA1048-24

#### **Typical Performance Data**





Click the following link (or enter part number in "SEARCH" on website) to obtain additional part information including price, inventory and certifications: N Male to N Male Right Angle Cable 24 Inch Length Using PE-141FLEX Coax, RoHS PE3CA1048-24

Pasternack Enterprises, Inc. • P.O. Box 16759, Irvine, CA 92623 **Phone:** (866) 727-8376 or (949) 261-1920 • **Fax:** (949) 261-7451






# **RF Cable Assemblies Technical Data Sheet**

PE3CA1048-24

#### **How to Order**



Example: PE3CA1048-12 = 12 inches long cable PE3CA1048-100cm = 100 cm long cable

N Male to N Male Right Angle Cable 24 Inch Length Using PE-141FLEX Coax, RoHS from Pasternack Enterprises has same day shipment for domestic and International orders. Our RF, microwave and millimeter wave products maintain a 99% availability and are part of the broadest selection in the industry.

Click the following link (or enter part number in "SEARCH" on website) to obtain additional part information including price, inventory and certifications: N Male to N Male Right Angle Cable 24 Inch Length Using PE-141FLEX Coax, RoHS PE3CA1048-24

URL: http://www.pasternack.com/n-male-n-male-pe-141flex-cable-assembly-pe3ca1048-24-p.aspx

The information contained in this document is accurate to the best of our knowledge and representative of the part described herein. It may be necessary to make modifications to the part and/or the documentation of the part, in order to implement improvements. Pasternack reserves the right to make such changes as required. Unless otherwise stated, all specifications are nominal. Pasternack does not make any representation or warranty regarding the suitability of the part described herein for any particular purpose, and Pasternack does not assume any liability arising out of the use of any part or documentation.

Pasternack Enterprises, Inc. • P.O. Box 16759, Irvine, CA 92623 **Phone:** (866) 727-8376 or (949) 261-1920 • **Fax:** (949) 261-7451

PE3CA1048-24 CAD Drawing
N Male to N Male Right Angle Cable 24 Inch Length Using PE-141FLEX Coax, RoHS

