



Electromechanical Relay Switches Technical Data Sheet

PE71S6352

Features

- Single Pole Double Throw
- DC to 18 GHz Frequency Range
- Isolation greater than 80 dB typical
- 5M Cycle Min Operating Life
- +12 Volt DC
- 90 Watt average Power
- Latching Actuator
- -25 to +70°C Operating Temperature

- Insertion Loss as low as 0.15 dB Max
- VSWR as low as 1.2:1 max
- SMA Female RF connectors
- 9 Pin D-Sub Connector for DC Control
- Hot Switching Capability Consult Factory
- S-Parameter Data available upon request
- · Hot Switching Capability Consult Factory
- · S-Parameter test data available upon request

Applications

- High Performance Relay Switch
- Military Communications
- Communications Systems
- Test & Measurement

Description

The PE71S6352 is a Single Pole Double Throw (SPDT) electromechanical relay switch that operates across a wide frequency range of DC to 18 GHz and can handle up to 90 Watts of CW input power in a break before make condition. The design features a Latching actuator and is rated for 5M life cycles for high reliability operation. Impressive performance includes insertion loss less than 0.15 dB typical and isolation greater than 80 dB typical. This switch requires a +12Vdc bias voltage and operates over a temperature range of -25°C to +70°C. The rugged and compact package assembly supports SMA Female connectors and a 9 Pin D-Sub Connector for DC Control. And for highly reliable operation, the model is guranteed to meet MIL-STD-202 environmental test conditions for shock and random vibration.

Electrical Specifications

Switch Type SPDT
Actuator Type Latching
Switching Sequence Break before Make

Minimum	Typical	Maximum	Units
DC		18	GHz
	50		Ohms
11	12	13	Volts
	200		mA
	1.2:1	1.4:1	
	0.15	0.35	dB
65	80		dB
		60	Watts
		20	ms Max
	DC 11	DC 50 11 12 200 1.2:1 0.15	DC 18 50 11 12 13 200 1.2:1 1.4:1 0.15 0.35 65 80 60

Click the following link (or enter part number in "SEARCH" on website) to obtain additional part information including price, inventory and certifications: SPDT Electromechanical Relay Latching Switch, DC to 18 GHz, up to 90W, 12V, SMA PE71S6352

Pasternack Enterprises, Inc. • P.O. Box 16759, Irvine, CA 92623 **Phone:** (866) 727-8376 or (949) 261-1920 • **Fax:** (949) 261-7451

Sales@Pasternack.com • Techsupport@Pasternack.com





Electromechanical Relay Switches Technical Data

PE71S6352

Performance by Frequency

F1	F2	F3	F4	F5	Units
DC to 6	6 to 12	12 to 18			GHz
1.2:1	1.3:1	1.4:1	, Es.		
0.15	0.25	0.35			dB
80	75	65			dB
90	75	60			Watts
	1.2:1 0.15 80	1.2:1 1.3:1 0.15 0.25 80 75	1.2:1 1.3:1 1.4:1 0.15 0.25 0.35 80 75 65	1.2:1 1.3:1 1.4:1 0.15 0.25 0.35 80 75 65	1.2:1 1.3:1 1.4:1 0.15 0.25 0.35 80 75 65

Mechanical Specifications

Size

Package Type Connectorized

Operating Life 5,000,000 Cycles

Connectors

RF Connector Type SMA Female Control Connector 9 Pin D-Sub

Environmental Specifications

Temperature

Operating Range -25 to +70 deg C Storage Range -55 to +100 deg C

Shock

MIL-STD-202 Method 213, Cond. D 500G Non Operating
MIL-STD-202 Method 214, Cond. D 10G RMS Non

Vibration

MIL-STD-202 Method 214, Cond. D 10G RMS Non Operating

Compliance Certifications (see product page for current document)

Plotted and Other Data

Notes:

Click the following link (or enter part number in "SEARCH" on website) to obtain additional part information including price, inventory and certifications: SPDT Electromechanical Relay Latching Switch, DC to 18 GHz, up to 90W, 12V, SMA PE71S6352

Pasternack Enterprises, Inc. • P.O. Box 16759, Irvine, CA 92623

Phone: (866) 727-8376 or (949) 261-1920 • Fax: (949) 261-7451

Sales@Pasternack.com • Techsupport@Pasternack.com

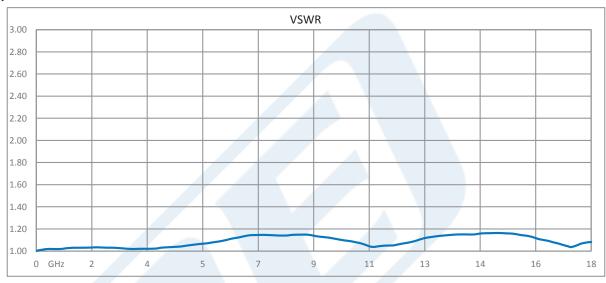


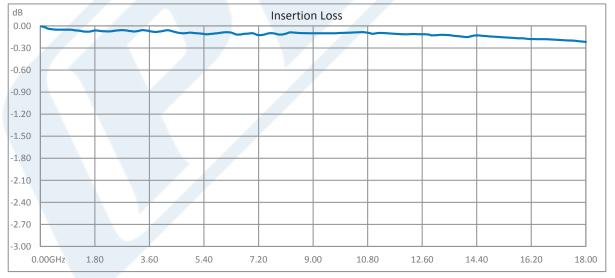


Electromechanical Relay Switches Technical Data

PE71S6352

Typical Performance Data





Click the following link (or enter part number in "SEARCH" on website) to obtain additional part information including price, inventory and certifications: SPDT Electromechanical Relay Latching Switch, DC to 18 GHz, up to 90W, 12V, SMA PE71S6352

Pasternack Enterprises, Inc. • P.O. Box 16759, Irvine, CA 92623

Phone: (866) 727-8376 or (949) 261-1920 • Fax: (949) 261-7451

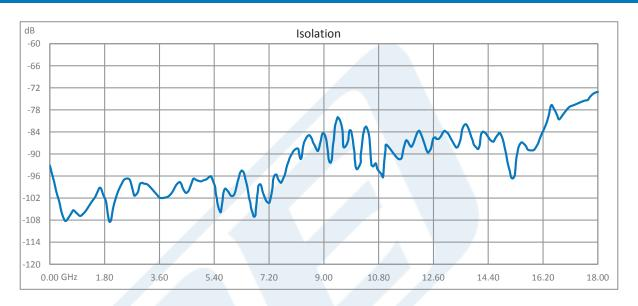
Sales@Pasternack.com • Techsupport@Pasternack.com





Electromechanical Relay Switches Technical Data

PE71S6352



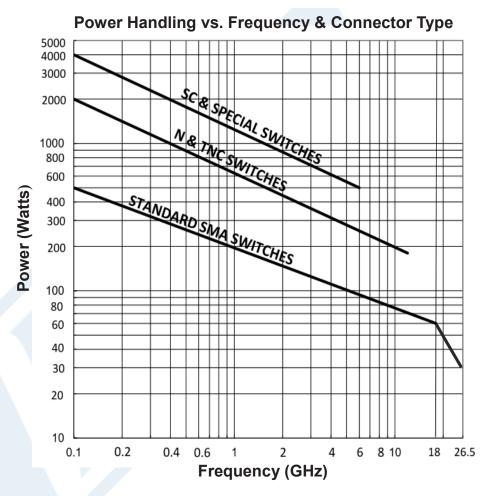
Click the following link (or enter part number in "SEARCH" on website) to obtain additional part information including price, inventory and certifications: SPDT Electromechanical Relay Latching Switch, DC to 18 GHz, up to 90W, 12V, SMA PE71S6352





Electromechanical Relay Switches Technical Data

PE71S6352



Environmental and Test Conditions:

- Ambient temperature of 25[°]C or less
- Altitude: Sea Level
- Load VSWR: 1.20:1 max.
- Cold Switching

Click the following link (or enter part number in "SEARCH" on website) to obtain additional part information including price, inventory and certifications: SPDT Electromechanical Relay Latching Switch, DC to 18 GHz, up to 90W, 12V, SMA PE71S6352

Pasternack Enterprises, Inc. • P.O. Box 16759, Irvine, CA 92623 **Phone:** (866) 727-8376 or (949) 261-1920 • **Fax:** (949) 261-7451





Electromechanical Relay Switches Technical Data

PE71S6352

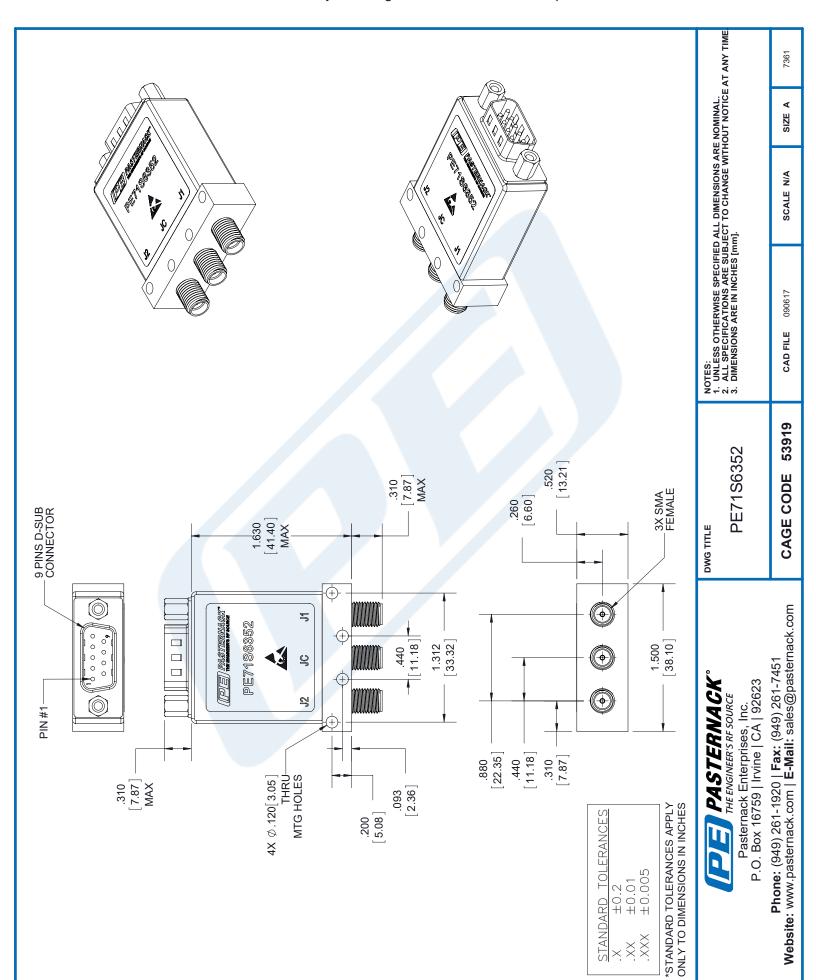
SPDT Electromechanical Relay Latching Switch, DC to 18 GHz, up to 90W, 12V, SMA from Pasternack Enterprises has same day shipment for domestic and International orders. Our RF, microwave and millimeter wave products maintain a 99.4% availability and are part of the broadest selection in the industry.

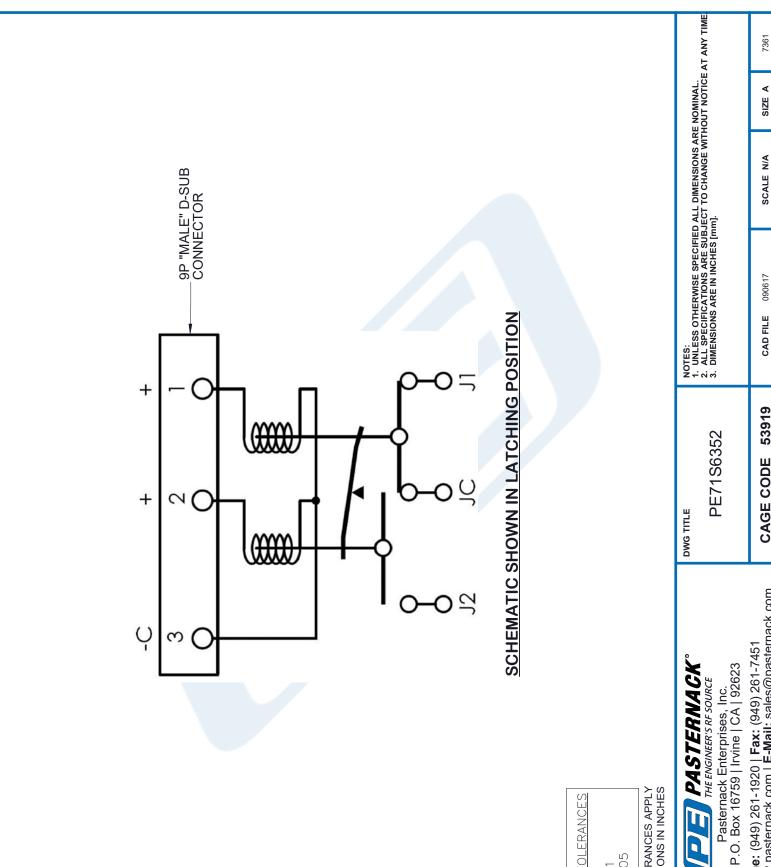
Click the following link (or enter part number in "SEARCH" on website) to obtain additional part information including price, inventory and certifications: SPDT Electromechanical Relay Latching Switch, DC to 18 GHz, up to 90W, 12V, SMA PE71S6352

URL: https://www.pasternack.com/spdt-electromechanical-relay-latching-switch-18-ghz-60w-12v-sma-pe71s6352-p.aspx

The information contained in this document is accurate to the best of our knowledge and representative of the part described herein. It may be necessary to make modifications to the part and/or the documentation of the part, in order to implement improvements. Pasternack reserves the right to make such changes as required. Unless otherwise stated, all specifications are nominal. Pasternack does not make any representation or warranty regarding the suitability of the part described herein for any particular purpose, and Pasternack does not assume any liability arising out of the use of any part or documentation.

Pasternack Enterprises, Inc. • P.O. Box 16759, Irvine, CA 92623 **Phone:** (866) 727-8376 or (949) 261-1920 • **Fax:** (949) 261-7451





E PASTERNACK *STANDARD TOLERANCES APPLY ONLY TO DIMENSIONS IN INCHES STANDARD TOLERANCES n ±0.005 ±0.2 ±0.01

 $\overset{\times}{\times}$

Phone: (949) 261-1920 | **Fax:** (949) 261-7451 **Website:** www.pasternack.com | **E-Mail:** sales@pasternack.com